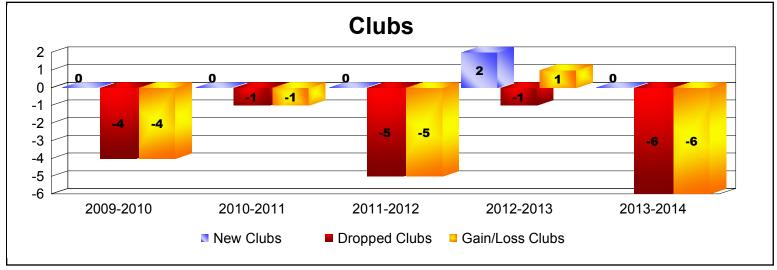
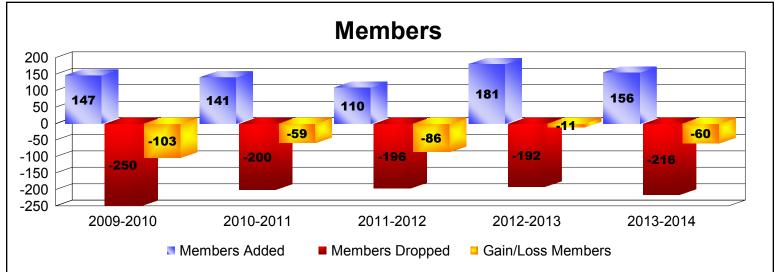
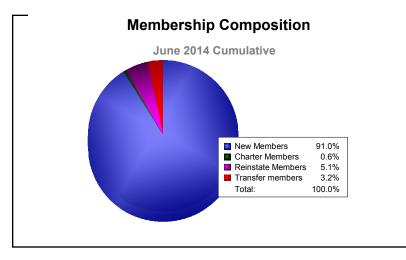
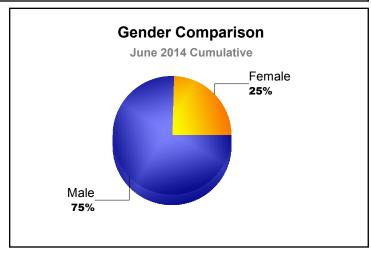
District 30 M As of June 2014 Cumulative

Year	New Clubs	Dropped Clubs	Gain/ Loss Clubs	New Members	Charter Members	Reinstate Members	Transfer Members	Total Member Added	Total Members Dropped	Gain/ Loss Members
2009-2010	0	-4	-4	127	0	11	9	147	-250	-103
2010-2011	0	-1	-1	125	0	13	3	141	-200	-59
2011-2012	0	-5	-5	105	0	2	3	110	-196	-86
2012-2013	2	-1	1	117	49	9	6	181	-192	-11
2013-2014	0	-6	-6	142	1	8	5	156	-216	-60
Average	0	-3	-3	123	10	9	5	147	-211	-64









MBR0065 Page 1 of 1 9/2/2014 12:31:16PM